


THIS LITTLE BOOK WILL BE YOUR PORTAL TO A WORLD FULL OF POST-ITS! INSIDE, YOU'LL FIND 50 DIFFERENT WAYS TO USE JUST A SMALL SQUARE OF PAPER TO MAKE ALL SORTS OF ART PROJECTS. ALL YOU NEED IS A STACK OF POST-ITS AND A PEN TO GET STARTED



MADISON WEIST IS TRAINING TO

BECOME A SCHOOL

PSYCHOLOGIST AND PLANS TO

DEDICATE HER LIFE TO

SUPPORTING KIDS, FAMILIES, AND

SCHOOLS TO INSPIRE A LOVE OF

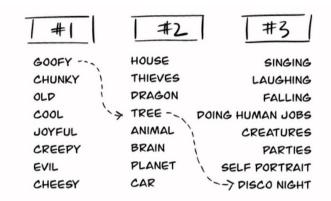
LEARNING AND CREATIVITY IN THE

NEXT GENERATION.



WHAT IF YOU ONLY DRAW WITHIN THE FRAME OF THE POST-IT? EVEN THIS SMALL SPACE HAS MANY POSSIBILITIES!


CHOOSE ONE WORD FROM EACH COLUMN TO CREATE A DRAWING PROMPT. THEN SET A TIMER FOR 2 MINUTES AND DRAW





TRY MAKING A COMIC STRIP!

FIRST, DECIDE ON YOUR # OF PANELS. THE SIMPLEST STORY HAS A BEGINNING, MIDDLE AND END.






TAKE OUT 6 POST-ITS AND LABER EACH WITH THE SIX CORE EMOTIONS.



DRAW A MARK, SYMBOL OR IMAGE THAT REPRESENTS THAT EMOTION FOR YOU. WHICH IS THIS?



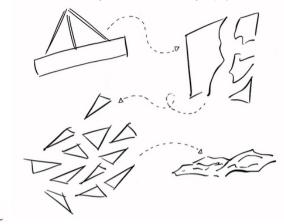
OUR EMOTIONS CAN BE COMPLICATED AND EVEN CONFLICT WITH EACH OTHER. SOMETIMES, THEY EVEN OCCUR AT THE SAME TIME. WHAT HAPPENS IF YOU COMBINE TWO DRAWINGS TO SHOW WHAT THAT FEELS LIKE?



HOW MANY W POST - IT SM

HOW MANY WAYS CAN YOU FIND TO MAKE YOUR POST- IT SMALLER THAN ITS ORIGINAL SIZE?

FOLD IT, TEAR IT, CUT IT, CRUMPLE IT ...



THINK OUTSIDE OF THE BOX! FOR THIS LAST CHALLENGE, USE MULTIPLE POST-ITS TO BUILD LARGER!

